البنك التجاري للخدمات المالية (ذ.م.م.) ص.ب ٢٣٢٣، الدوحة، قطر هاتف: ٩٥٥٢ ع٩٧٤+ فاكس : ٩٧٧٨ إع84 ع٩٧٨+



December 11, 2022

#### **GLOBAL MARKETS**

Indices	Closing_	Cha	nge	Performance	
indices	Level	Value	(%)	MTD (%)	YTD (%)
Global					
S&P 500	3,934.4	(29.1)	(0.7)	(3.5)	(17.5)
Dow Jones Ind. Average	33,476.5	(305.0)	(0.9)	(2.7)	(7.9)
Nasdaq 100	11,563.3	(74.2)	(0.6)	(4.0)	(29.1)
FTSE 100	7,476.6	4.5	0.1	(1.1)	1.2
DAX 30	14,370.7	106.2	0.7	(8.0)	(9.5)
CAC 40	6,677.6	30.3	0.5	(1.1)	(6.6)
BIST 100	5,005.3	149.4	3.1	(8.0)	169.4
Nikkei	27,901.0	326.6	1.2	(1.2)	(3.1)
Hang Seng	19,900.9	450.6	2.3	6.2	(14.9)
Shanghai Composite	3,207.0	9.6	0.3	1.3	(11.9)
BSE Sensex	62,181.7	(389.0)	(0.6)	(1.7)	6.7
GCC					
QE Index	11,489.2	26.1	0.2	(4.4)	(1.2)
Saudi Arabia (TASI)	10,246.6	61.5	0.6	(5.3)	(9.2)
UAE (ADX)	10,251.5	(22.2)	(0.2)	(2.9)	20.8
UAE (DFM)	3,325.0	10.6	0.3	0.0	4.0
Kuwait (KSE)	7,449.9	19.4	0.3	(1.5)	5.8
Oman (MSM)	4,784.1	60.4	1.3	3.7	15.9
Bahrain (BAX)	1,855.4	(1.2)	(0.1)	(0.5)	3.2
MSCI GCC	691.8	(0.2)	(0.0)	(4.9)	(6.5)
Dow Jones Islamic	4,986.6	(15.5)	(0.3)	(2.9)	(22.7)
Commodity					
Brent (USD/bbl)	76.1	(0.1)	(0.1)	(10.9)	(2.2)
WTI (USD/bbl)	71.0	(0.4)	(0.6)	(11.8)	(5.6)
Natural Gas (USD/mmBTU)	6.2	0.3	4.7	(9.9)	67.4
Gold Spot (USD/t oz.)	1,798.1	9.4	0.5	3.0	(1.6)
Copper (USD/lb)	3.9	(0.0)	(0.1)	3.9	(13.0)
Source: Refinitiv Eikon					

### **QATAR MARKET OVERVIEW**

*				
GCC Fundamentals	P/E (x)	P/B (x)	Dividend Yield (%)	Value Traded (USD mn)
Qatar All Share	12.9	1.4	3.9	119.4
DSM 20	12.8	1.4	4.0	113.6
Saudi Arabia (TASI)	15.5	2.4	3.3	1,121.2
UAE (ADX)	18.5	2.9	2.0	248.5
UAE (DFM)	8.8	1.0	3.3	75.8
Kuwait (KSE)	19.1	1.8	2.7	179.2
Oman (MSM)	12.0	0.9	4.5	17.9
Bahrain (BAX)	7.1	1.0	0.0	0.5

Source: Refinitiv Eikon									
<b>Qatar Trading Activity</b>	Close	1D Ch	ange	Perforn	nance	Vol.			
	Price	Value	(%)	YTD \ (%)	YoY (%)	('000)	TTI		
Top Gainers									
ESTITHMAR HLD/d	2.0	0.1	3.8	62.6	52.5	6,951.5	24.		

Top Gainers							
ESTITHMAR HLD/d	2.0	0.1	3.8	62.6	52.5	6,951.5	24.3
QATAR FUEL CO/d	18.2	0.4	2.2	(0.4)	1.7	1,222.8	17.3
QA INTL IS BK/d	10.8	0.2	1.6	17.5	15.1	1,195.8	17.1
QATARI INV GRP/d	1.8	0.0	1.6	(18.6)	(22.4)	184.4	9.3
QNB/d	18.0	0.3	1.5	(11.0)	(10.2)	4,861.8	12.9
Top Losers							
QA GEN INS & RINS	1.7	(0.1)	(6.1)	(9.2)	(14.5)	112.5	26.4
DLALA' BROKERA/d	1.2	(0.0)	(3.3)	(32.4)	(41.0)	124.3	32.2
AAMAL HOLDING/d	1.0	(0.0)	(3.2)	(7.1)	(5.3)	101.7	17.9
QLM LIFE/d	4.5	(0.1)	(1.5)	(10.3)	(8.5)	22.0	19.6
QA GAS TRANSPO/d	3.8	(0.1)	(1.5)	15.5	16.1	5,003.4	14.2

Source: Refinitiv Eikon; Note: Prices are in local currency.

### **MARKET COMMENTARY**

#### Global

Wall Street ended lower as investors assessed economic data and awaited a potential 50 BPS interest rate hike by the US Federal Reserve at its policy meeting next week. The DJIA fell 0.9%, the S&P 500 lost 0.7% and the Nasdaq 100 dropped 0.6%.

European shares rose as industrial and financial stocks gained on China-led optimism, but recession worries ahead of a slew of central bank decisions dragged the region-wide STOXX 600 index to a weekly loss after a seven-week rally. The STOXX 600 Index closed 0.8% higher.

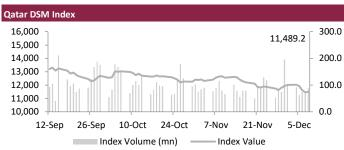
Japan's Nikkei share average closed 1.2% higher, led by chip-related and other heavyweight stocks, after Wall Street closed higher overnight and as hopes grew that China's easing of its COVID-19 curbs will boost global economic growth. China and Hong Kong stocks rose as investors continued to bet on companies that stand to gain from China's COVID policy pivot, driving up consumer and healthcare stocks.

#### GCC

Gulf stocks ended mixed as oil prices rebounded from 2022 lows, although concerns around economic growth weighed. Saudi Arabia's benchmark index reversed early losses to close 0.6% higher, with Al Rajhi Bank rising 1.4% and Dr Sulaiman Al-Habib Medical Services up 2.7%. The main share index in Dubai added in a volatile trade added 0.3%, ending three sessions of losses, helped by a 1.7% fall in utility firm Dubai Electricity and Water Authority. In Abu Dhabi, the index eased 0.2%, with the First Abu Dhabi Bank losing 0.8%.

#### Qatar

The Qatari index jumped 0.2%, help by Estithmar Holding (+3.8%) and Qatar Fuel up (2.2%) were the top gainers of the day. Out of the 44 traded stocks, 15 advanced, 25 declined 4 remained unchanged. Total traded volume in the market was higher than the previous trading session. The Consumer Goods and Services index up 1% and the Banks and Financial Services index advanced by 0.6% while the Transportation index down 0.8%.



Source: Refinitiv Eikon

Source: Nejimav Eikon					
QE Sector Indices	Closing Level	1D Change (%)			
Banks & Financial Services	4,750.1	0.6			
Consumer Goods & Services	8,173.2	1.0			
Industrials	4,058.5	(0.3)			
Insurance	2,223.3	0.0			
Real Estate	1,669.2	(0.6)			
Telecoms	1,335.7	0.1			
Transportation	4,451.6	(0.8)			
Source: Refinitiv Eikon					

······ • • • • • • • • • • • • • • • •		
Qatar Trading Summary	Buy (%)	Sell (%)
Qatari Individuals	25.7	20.9
Qatari Institutions	36.4	38.6
Qatari – Total	62.0	59.5
Foreign Individuals	10.2	9.7
Foreign Institutions	27.8	30.8
Foreign – Total	38.0	40.5

Source: Qatar Exchange

Tel: +974 4449 5522 Fax: +974 444 19578 البنك التجاري للخدمات المالية (ذ.م.م.) ص.ب ٢٣٣٣، الدوحة، قطر هاتف: ٩٧٤ ٤٤٤٩ ٩٧٢+ فاكس: ٩٧٧٨ ٤٤٤٤ ١٩٧٨+



December 11, 2022

## **GLOBAL NEWS**

- Producer prices in the US rose slightly more than expected in November, owing to an increase in service costs, but the trend is moderating, with annual inflation at the factory gate posting its smallest increase in 1.5 years. (Source: Reuters)
- General Motors Co Chief Executive Mary Barra said that demand for the American automaker's vehicles remains strong and that the company expects new-vehicle sales in the US to rebound next year. (Source: Reuters)
- Some eurozone banks may struggle to repay money borrowed from the ECB as volatile markets make raising funds more difficult, according to the European Union's banking watchdog. (Source: Reuters)
- ▶ Germany desires a coordinated European response to the US. According to a German economy ministry document seen by Reuters, the Inflation Reduction Act would involve simplifying rules on state support and expanding funding opportunities. (Source: Reuters)
- Japan's economy shrank an annualized real 0.8% in Q3-22, down from 1.2% previously reported, as domestic demand was slightly stronger, though the country's recovery from the COVID-19 fallout lacked vigor, according to government data. (Source: Japan Times)
- The Finance Ministry reported a current account deficit of JPY 64.1bn (USD 470mn) in October, the country's first in 9M-22, as the JPY recent weakness and rising oil prices inflated import costs. (Source: Mainichi)
- The implementation of the ten newly adopted measures on further optimizing the COVID-19 response will steadily boost China's economic growth, Premier Li Keqiang said, vowing to better coordinate the country's epidemic response and socioeconomic development. (Source: China Daily)
- Reviving the COVID-19-ravaged economy will be a key policy priority for China next year, according to economists, as the top leadership has sent a strong signal to push overall economic activity improvement and significantly expand domestic demand. (Source: China Daily)
- Saudi Arabia will deposit USD 5bn at Turkiye's central bank within days, according to the Kingdom's finance minister, Mohammed al-Jadaan. (Source: Arab News)

# **GCC NEWS**

- Several UAE businesses, excluding small businesses, are expected to pay a 9% corporate tax beginning next year. According to state news agency WAM, the government has just issued Federal Decree Law No. 47 of 2022 on Taxation of Corporations and Businesses, also known as the Corporate Tax Law. (Source: Zawya)
- Etisalat (e&) of the UAE has signed a binding agreement with Bespin Global of South Korea, a multi-cloud solution provider, to form a joint venture with an initial capital of USD 10mn. (Source: Zawya)
- Jaleel Holdings, the UAE's largest consumer goods wholesaler, has invested AED 90mn (USD 24.5mn) in its largest distribution facility in Dubai Industrial City. (Source: Zawya)
- Mashreq and the Argentina Football Association have signed a new agreement that makes the bank the regional sponsor of the South American country's national football team until the end of 2023. (Source: Khaleej Times)
- According to the Dubai Land Department, the value of transactions in the Dubai property market reached AED 9.1bn (USD 2.5bn) last week. There are 2,233 apartments and villas totaling AED 4.64bn. (Source: Zawya)
- According to a new Strategy& study, the metaverse could contribute
  USD 15bn to the GCC economy annually by 2030, with Saudi Arabia

- receiving more than half of that amount and the UAE receiving nearly a quarter. (Source: Zawya)
- Abu Dhabi National Energy Company, Mubadala Investment Company, and ADNOC announced that the Masdar transaction was completed successfully, and that they will all become shareholders in Abu Dhabi Future Energy Company, Abu Dhabi's flagship clean energy company. (Source: Trade Arabia)
- ACWA Power in Saudi Arabia has signed agreements with nine Chinese entities that will lay the groundwork for the utility provider's global clean and renewable energy projects in Saudi Arabia and other Belt and Road Initiative countries. (Source: Zawya)
- Saudi Aramco and China's Shandong Energy Group have signed a MoU to explore collaboration on integrated refining and petrochemical opportunities in China. (Source: Zawya)
- KBW Ventures, a Saudi Arabian asset manager, has invested in Black Sheep Foods, a US-based alternative meat company, as part of a USD 12.3mn Series A fundraising round. KBW has previously invested in companies that produce plant-based dairy and grow organic vegetables. (Source: Arab News)
- Saudi Arabia's record budget surplus has been applauded by the Kingdom's governors, who describe it as a reflection of the economy's strength and durability, which will go a long way toward improving the lives of its citizens. (Source: Arab News)
- The Sultanate of Oman's general budget had a financial surplus of more than OMR 1bn at the end of October 2022, according to the monthly bulletin of the Ministry of Finance. The state's general revenues increased by 42.3% until the end of October 2022. (Source: Times of Oman)
- The Ministry of Industry and Commerce signed an agreement to lease a 107,000-square-meter industrial plot in Salman Industrial City to Bahrain Sugar Refinery, one of the industries supporting the industrial sector strategy's objectives. (Source: Gulf News)
- According to the Information & e-Government Authority survey, FDI to Bahrain increased 5.6% in 2021 to BHD 12.59bn (USD 33.4bn) from BHD 11.92bn in 2020. According to statistics, the kingdom's FDI flows in 2021 totaled BHD 668.97mn, up from BHD 384.04mn in 2020. (Source: Trade Arabia)
- According to a report by Dublin-based firm Research & Markets, the construction equipment market in Kuwait reached USD 306mn by 2021 and is expected to reach USD 450.4mn by 2028, at a compound annual growth rate of 5.76% from 2022 to 2028. (Source: Arab News)

### **QATAR NEWS**

- Despite rising global recession fears, Qatar's economic outlook remains positive, bolstered by rising gas output and the FIFA World Cup tournament, which will boost the overall economy and lead to increased spending. (Source: The Peninsula)
- The Banker Magazine, which is owned by the Financial Times, has named Commercial Bank the Bank of the Year in Qatar for 2022. The full suite of products launched by Commercial Bank demonstrates the bank's focus on innovation and its pioneering role in digital banking. (Source: The Peninsula)
- The QCB issued Treasury Bills worth QAR 500mn for a one-week term, due on December 13, at an interest rate of 4.5050%. The Qatar Central Bank issued Treasury Bills worth QAR 2.5bn for one week, three, six, and nine months, and the auction drew bids totaling QAR 9.75bn. (Source: The Peninsula)
- In October 2022, Qatar banking sector assets fell by 0.4% MoM (up 0.1% in 2022) to QAR 1. 829tn.The banking sector loan book increased by 0.4% MoM (up 0.2% in 2022) and deposits declined by 1.1% MoM (-2.0% in 2022) in the month of October 2022. (Source: The Peninsula)

البنك التجاري للخدمات المالية (ذ.م.م.) ص.ب ٢٣٢٣، الدوحة، قطر هاتف: ٩٥٥٢ ع٩٧٠+ فاكس: ٩٧٧٨ ع٤٤٤ ع٩٧٨+



December 11, 2022

### **FX RATES**

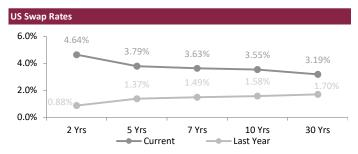
Currencies	Value	Currencies	Value
EUR/USD	1.0560	USD/QAR	3.6400
USD/JPY	136.5600	EUR/QAR	3.8438
GBP/USD	1.2285	JPY/QAR	0.0267
USD/CHF	0.9343	GBP/QAR	4.4717
USD/CAD	1.3650	CHF/QAR	3.8960
AUD/USD	0.6795	CAD/QAR	2.6667
NZD/USD	0.6407	AUD/QAR	2.4734
USD/INR	81.9100	INR/QAR	0.0444
USD/TRY	18.6503	TRY/QAR	0.1952
USD/ZAR	17.3317	ZAR/QAR	0.2100
USD/BRL	5.2400	BRL/QAR	0.6947

Source: Refinitiv Eikon

## **INTERBANK OFFERING & US SWAP RATES**

Duration	Overnight	1 Week	1 Month	3 Month	1 Year
LIBOR	3.82	0.08	4.27	4.73	5.50
EURIBOR	(0.65)	1.42	1.61	2.01	2.86
QAIBOR	4.55	4.58	4.70	4.88	5.27
SAIBOR	4.35	4.22	4.72	5.23	5.94
EIBOR	3.82	3.94	4.28	4.48	5.08
BMIBOR	4.62	4.83	5.55	5.80	6.36
KIBOR	2.38	3.38	3.56	4.00	4.56

Source: Refinitiv Eikon



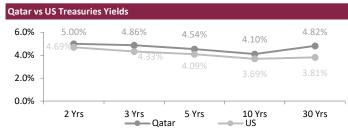
Source: Refinitiv Eikon

## FX Commentary

The USD edged higher on Friday after US producer inflation data for November came in slightly hotter than expected, bolstering the case for continued interest rate hikes by the Federal Reserve even if at a slower pace. The US Dollar index was up 0.03% at 104.81.

The EUR/USD traded down 0.3% at 1.0530. The GBP/USD went up 0.2% at 1.2255 with the BoE set to announce its monetary policy decision next week, with another interest rate increase of 50 BPS expected. The USD/JPY traded down 0.1% at 136.56 with the JPY benefiting from growing expectations that the BoJ could end its ultra-easy monetary policy with inflation around 40-year highs. The USD/CNY traded down 0.1% at 6.9559. The USD/CAD went up 0.4% at 1.3650. The risk-sensitive AUD/USD traded up 0.4% at 0.6795 and the NZD/USD traded up 0.5% at 0.6407.

### **SOVEREIGN YIELD CURVES & CDS SPREAD**



Source: Refinitiv Eikon, Investing.com

5 Years CDS	Spread	6M Change
US	25.0	8.9
UK	25.1	14.4
Germany	18.0	7.1
France	27.5	6.0
Italy	124.7	(19.8)
Greece	127.4	(44.7)
Russia	13,775.2	0.0
Japan	25.2	5.1

5 Years CDS	Spread 6N	∕I Change
Turkey	527.0	(310.9)
Brazil	240.0	(14.5)
Egypt	804.0	(21.8)
Abu Dhabi	48.1	(12.9)
Bahrain	228.8	(72.7)
Dubai	93.0	(27.9)
Qatar	49.1	(12.9)
Saudi Arabia	60.6	(2.4)

Source: Refinitiv Eikon, worldgovernmentbonds.com

### **ECONOMIC CALENDAR**

Time	Country	Event	Period	Survey	Prior
02:50	Japan	Corp Goods Price MoM	Nov	0.5%	0.6%
02:50	Japan	Corp Goods Price YoY	Nov	8.9%	9.1%
10:00	UK	GDP Est 3M/3M	Oct	-0.4%	-0.2%
10:00	UK	GDP Estimate MoM	Oct	0.4%	-0.6%
10:00	UK	GDP Estimate YoY	Oct	1.4%	1.3%
10:00	UK	Manufacturing Output MoM	Oct	0.0%	0.0%
10:00	UK	Industrial Output MoM	Oct	0.0%	0.2%
10:00	UK	Industrial Output YoY	Oct	-2.8%	-3.1%
10:00	UK	Manufacturing Output YoY	Oct	-5.4%	-5.8%
10:00	UK	Goods Trade Balance GBP	Oct	-15.650bn	-15.656bn

Source: Refinitiv Eikon

# **GCC COMPANY RESULTS**

Company Name	Revenues (mn)	YoY (%)	QoQ (%)	Net Profit (mn)	YoY (%)	QoQ (%)
Saudi Arabian Refineries Co	-0.40	205.41	-101.77	-3.14	NA	NA

Source: Refinitiv Eikon; Note: All figures are in local currency

البنك التجاري للخدمات المالية (ذ.م.م.) ص.ب ٢٣٣٣، الدوحة، قطر هاتف: ٩٧٤ ع٩٧٤ + فاكس: ٩٧٧٨ ع٩٧٤ +



December 11, 2022

# QSE MAIN FINANCIAL INDICATORS (as on 08th December 2022)

Company (%) (%) (%) (%) (%) (8) (8) (8) (8) (8) (8) (8) (8) (8) (8		Dividend Yield	P/B Ratio	P/E Ratio	EPS	BV/Share	Stock Price	
ORB	Company	(%)	(x)	(x)	(QR)	(QR)	(QR)	Company
Comm. Bank of Catar	QNB					• • •		QNB
Comm. Bank of Catar	Qatar Islamic Bank	2.49	2.07	14.82	1.42	10.47	23.10	المصرف
Ahil Bank 3.56 1.31 1.492 0.77 2.89 4.01 الأخيال التداييا المدال 1.50 1.50 1.50 1.50 1.50 1.50 1.50 1.50	Comm. Bank of Qatar	2.91	0.91	10.98	0.50	5.95	5.50	التجاري
البداد العلقائة العل	Doha Bank	3.66	0.45	8.53	0.23	4.60	2.05	بنك الدوحة
البداد العلقائة العل	Ahli Bank	3.56	1.31	14.92	0.27	2.89	4.01	الاهلى
Rayan (4,96 1,32 2,333 0,22 3,20 3,43 (كاركا (Clar )	Intl. Islamic Bank	3.47	1.83	17.11	0.59	5.75	10.82	
National Leasing   0.00   0.57   38.14   0.04   1.35   0.77   51-59   125   51-59	Rayan	4.96	1.32	23.33	0.22	3.20	3.43	الريان
العلم المعادل	Qatar First Bank (QFC)	0.00	1.21	6.95	0.20	0.72	1.21	الأول QFC
מוצרים (174   0.66   107.29   0.02   0.93   0.57   174   184	National Leasing	0.00	0.57	38.14	-0.04	1.35	0.77	الاجارة
Imma	Dlala	0.00	1.06	32.20	0.10	2.59	1.25	دلالة
Banks   Financial Services   3.18   1.48   13.82   0.69   4.73   1.51	Qatar Oman	1.74	0.66	107.29	0.02	0.93	0.57	قطروعمان
Zad Holding Company      4.07      3.00      22.32      0.69      5.60      15.21         Odara German Co. Med      0.00      4.58      12.61      4.001      2.28      1.36      Hallwight        Lamin Line      1.90      1.80      22.75      0.28      3.66      6.59      Allwight        Line      1.92      1.43      76.36      0.03      2.24      3.13      Human        Chrema      1.92      1.43      76.36      0.08      9.99      18.20      3.13      Line        Widam      0.00      1.49      0.00      0.37      1.54      2.27      rehy        Manal Corp.      3.55      2.96      136.90      0.61      4.81      8.44      1.88      4.48      1.84      1.84      8.44      1.88      4.48      1.84      1.84      8.44      1.92      1.75      1.60      1.50      1.19      1.60      1.50      1.60      1.50      1.84      1.84      1.84      1.84      1.84      1.84      1.84      1.84      1.84	Inma	1.06	1.76	23.94	0.11	2.57	4.72	إنماء
العلياء (1921 - 1922 -	Banks & Financial Services	3.18	1.48	13.82	0.69	4.73		البنوك والخدمات المالية
Salam International   0.00   0.49   16.64   0.05   1.36   0.68   1.34   1.35   1.34	Zad Holding Company	4.07	3.00	22.32	0.69	5.60	15.21	زاد
الرغاباً ( العنادات	Qatar German Co. Med	0.00	4.58	126.14	0.01	0.28	1.36	الطبية
Cinema      1.92      1.43      76.36      0.03      2.24      3.13      السينيا        Gatar Fuel      4.18      1.98      17.30      0.98      9.09      18.20      9.04      1.54      2.17      0.61      4.81      8.47      2.61      6.61      4.81      8.44      2.17      6.61      4.81      8.44      2.17      1.54      2.17      1.54      2.17      1.67      1.54      2.17      1.67      1.54      2.17      1.67      1.54      2.17      1.67      1.54      2.17      1.54      2.17      1.67      1.54      2.17      1.67      1.54      2.17      1.67      1.54      2.17      1.67      1.54      2.17      1.67      1.54      2.17      1.67      1.54      2.17      1.67	Salam International	0.00	0.49	16.64	0.05	1.36	0.68	السلام
المعادلات العالم العال	Medicare	3.79	1.80	22.75	0.28	3.66	6.59	الرعاية
Viridam      0.00      1.49      0.00      -0.37      1.54      2.17        Mannai Corp.      3.55      2.96      136.90      0.61      4.81      8.44      xeparal Langer        Al Meera      5.37      2.20      17.63      0.98      7.75      16.77      16.77        Baladna      3.31      1.37      34.72      0.07      1.19      160      160        Guidan      3.31      1.37      34.72      0.07      1.19      160      160        Manficon      3.31      1.37      34.72      0.07      1.19      1.60      160        Industries Gods*      4.06      1.83      18.42      0.43      3.50      3.17      4.65      1.36      1.42      1.36      1.36      1.37      1.74      4.65      1.00      1.32      0.34      4.67      4.65      1.01      1.01      4.01      4.67      4.65      1.02      1.01      4.02      0.03      0.92      2.00      1.01      4.01      4.01      4.01      4.01      4.01      4.01	Cinema	1.92	1.43	76.36	0.03	2.24	3.13	االسينما
Mannai Corp.   3.55   2.96   136.90   0.61   4.81   8.44   8.44   8.45   8.46   8.46   8.46   8.47   8.46   8.46   8.47   8.46   8.47   8.47   8.47   8.48   8.48   8.48   8.48   8.48   8.48   8.48   8.48   8.48   8.48   8.48   8.48   8.48   8.48   8.49   9.75   1.67   1.67   8.48   8.44   8.49   9.75   1.67   9.16   8.48   8.48   8.48   8.49   9.75   9.15   9.19   1.48   8.48   8.49   9.75   9.15   9.19   9.15   9.15   9.19   9.15   9.19   9.15   9.19   9.15   9.19   9.15   9.19   9.15   9.19   9.15   9.15   9.19   9.15   9.	Qatar Fuel	4.18	1.98	17.30	0.98	9.09	18.20	قطر للوقود
المراقب 1.5 (1.6 (1.6 (1.6 (1.6 (1.6 (1.6 (1.6 (1.6	Widam	0.00	1.49	0.00	-0.37	1.54	2.17	ودام
المراقب 1.5 (1.6 (1.6 (1.6 (1.6 (1.6 (1.6 (1.6 (1.6	Mannai Corp.	3.55	2.96	136.90	0.61	4.81	8.44	مجمع المناعي
Consumer Goods & Services      4.06      1.83      18.42      0.34      3.50      الخيامات والسلع الاستهلاكية      Ind. Manf. Co.      3.79      0.85      8.44      0.29      3.57      3.17      3.17      1.52      Ind. Manf. Co.      3.79      0.85      8.44      0.29      3.57      3.17      3.17      1.52      1.54      4.65      4.65      1.00      1.32      0.03      4.65      1.44      4.65      1.29      1.24      0.03      0.92      2.00      2.00      1.55      1.01      1.00 <th< td=""><td>Al Meera</td><td>5.37</td><td>2.20</td><td>17.63</td><td>0.98</td><td>7.75</td><td>16.77</td><td></td></th<>	Al Meera	5.37	2.20	17.63	0.98	7.75	16.77	
Ind. Manf. Co.      3.79      0.85      8.44      0.29      3.57      3.17      Listing and the part of the part o	Baladna	3.31	1.37	34.72	0.07	1.19	1.60	بلدنا
National Cement Co.   6.45   1.00   13.32   0.34   4.67   4.65   1.00	Consumer Goods & Services	4.06	1.83	18.42	0.34	3.50		الخدمات والسلع الاستهلاكية
Industries Qatar   6.93   2.15   9.19   1.34   6.53   14.42   14.42   14.42   14.44   14.45	Ind. Manf. Co.	3.79	0.85	8.44	0.29	3.57	3.17	التحويلية
The Investors   0.00   1.53   24.29   0.03   0.92   2.00   1.51   1.52   1.25   1.2	National Cement Co.	6.45	1.00	13.32	0.34	4.67	4.65	الاسمنت
Electricity & Water      4,65      1.29      12.26      1.33      10.74      17.19      كبرياء وساء        Aamal      4,97      0.81      17.93      0.05      1.25      1.01      mult        Ibaul      1.00      0.82      10.39      0.03      1.75      1.56      1.56        Mesaieed      4.96      1.62      14.71      0.15      1.36      2.22      2.00        Investment Holding      0.00      1.53      24.29      0.03      0.92      2.00      2.00      1.00<	Industries Qatar	6.93	2.15	9.19	1.34	6.53	14.42	صناعات قطر
Aamal    4.97    0.81    17.93    0.05    1.25    1.01      Gulf International    0.00    0.82    10.39    0.03    1.75    1.56      Investment Holding    0.00    1.62    14.71    0.15    1.36    2.22      Investment Holding    0.00    1.53    24.29    0.03    0.92    2.00      MCO    4.99    1.33    8.01    0.15    1.14    1.60    2.00      AMCO    4.99    1.33    8.01    0.15    1.14    1.60    3.40    2.00      QAMCO    4.99    1.33    8.01    0.15    1.14    1.60    3.40    2.00      Industrials    5.87    1.71    10.31    0.37    2.63    1.95    3.20      Qatar Insurance    5.00    0.72    11.14    0.16    3.40    2.00    2.00      Doha Insurance    6.15    0.82    9.14    0.15    2.38    1.95    4.96    1.95    4.96    1.95    4.96    1.96    1.96    1.96    1.96    1.96    1.96    1.96 </td <td>The Investors</td> <td>0.00</td> <td>1.53</td> <td>24.29</td> <td>0.03</td> <td>0.92</td> <td>2.00</td> <td>المستثمرين</td>	The Investors	0.00	1.53	24.29	0.03	0.92	2.00	المستثمرين
Gulf International      0.00      0.82      10.39      0.03      1.75      1.56      الخليج الدولية        Mesaieed      4.96      1.62      14.71      0.15      1.36      2.22      2.00        Inmustries      0.00      1.53      24.29      0.03      0.92      2.00	Electricity & Water	4.65	1.29	12.26	1.33	10.74	17.19	كهرياء وماء
Mesaieed  4.96  1.62  14.71  0.15  1.36  2.22    Investment Holding  0.00  1.53  24.29  0.03  0.92  2.00    OAMCO  4.99  1.33  8.01  0.15  1.14  1.60    Biological Insurance  5.87  1.71  10.31  0.37  2.63    Catar Insurance  5.00  0.72  11.14  0.16  3.40  2.00    Doha Insurance  6.15  0.82  9.14  0.15  2.38  1.95    General Insurance  0.00  0.29  23.59  0.11  5.86  1.69    Alkhaleej Takaful  3.33  1.04  13.36  0.16  2.07  2.25    Islamic Insurance  4.60  2.96  12.04  0.57  2.83  8.70    QLM  4.86  3.07  19.58  0.30  1.77  4.53  4.91    United Dev. Company  4.05  0.75  0.00  0.22  2.47    United Dev. Company  4.05  0.44  13.55  0.09  3.11  1.36    Barwa  5.66  0.58  10.74  0.29  5.36  3.09  3.00    Bazaya  0.00  0.87  0.00	Aamal	4.97	0.81	17.93	0.05	1.25	1.01	أعمال
Mesaieed  4.96  1.62  14.71  0.15  1.36  2.22    Investment Holding  0.00  1.53  24.29  0.03  0.92  2.00    OAMCO  4.99  1.33  8.01  0.15  1.14  1.60    Biological Insurance  5.87  1.71  10.31  0.37  2.63    Catar Insurance  5.00  0.72  11.14  0.16  3.40  2.00    Doha Insurance  6.15  0.82  9.14  0.15  2.38  1.95    General Insurance  0.00  0.29  23.59  0.11  5.86  1.69    Alkhaleej Takaful  3.33  1.04  13.36  0.16  2.07  2.25    Islamic Insurance  4.60  2.96  12.04  0.57  2.83  8.70    QLM  4.86  3.07  19.58  0.30  1.77  4.53  4.91    United Dev. Company  4.05  0.75  0.00  0.22  2.47    United Dev. Company  4.05  0.44  13.55  0.09  3.11  1.36    Barwa  5.66  0.58  10.74  0.29  5.36  3.09  3.00    Bazaya  0.00  0.87  0.00	Gulf International	0.00	0.82	10.39	0.03	1.75	1.56	الخليج الدولية
المكور المجادلة المكور المجادلة المكور المجادلة المكور المجادلة المكور المجادلة المكور المجادلة المكارلة المجادلة المحادلة المحا	Mesaieed	4.96	1.62	14.71	0.15	1.36	2.22	
المكور المجادلة المكور المجادلة المكور المجادلة المكور المجادلة المكور المجادلة المكور المجادلة المكارلة المجادلة المحادلة المحا	Investment Holding	0.00	1.53	24.29	0.03	0.92	2.00	استثمار القابضة
Industrials      5.87      1.71      10.31      0.37      2.63      Demonstration of the property of the prope	•	4.99			0.15		1.60	قامكو
Doha Insurance   6.15   0.82   9.14   0.15   2.38   1.95   1.9	Industrials							الصناعات
General Insurance  0.00  0.29  23.59  0.11  5.86  1.69  العامة    Alkhaleej Takaful  3.33  1.04  13.36  0.16  2.07  2.25  كاح الحاليم    Islamic Insurance  4.60  2.96  12.04  0.57  2.83  8.70  8.70    QLM  4.86  3.07  19.58  0.30  1.77  4.53  8.70    QLM  4.86  3.07  19.58  0.30  1.77  4.53  8.70    United Dev. Company  4.96  0.75  0.00  0.22  2.47  0.00  0.22  1.11  1.36  1.36  1.31  1.36  1.31  1.36  1.31  1.36  1.31  1.36  1.31  1.36  1.31  1.36  1.31  1.36  1.31  1.36  1.31  1.36  1.31  1.36  1.31  1.31  1.36  1.31  1.32  1.31  1.31  1.31  1.32  1.31  1.32  1.31  1.32  1.32  1.31  1.32  1.32  1.31  1.32  1.32  1.32  1.32  1.32  1.32  1.32  1.32  1.32  1.32  1.32  1.32  1.32  1.32  1.32  1.32  <	Qatar Insurance	5.00	0.72	11.14	0.16	3.40	2.00	قطر
Alkhaleej Takaful    3.33    1.04    13.36    0.16    2.07    2.25    كوال العليم الإسلامية      Islamic Insurance    4.60    2.96    12.04    0.57    2.83    8.70      QLM    4.86    3.07    19.58    0.30    1.77    4.53    8.70      Veg Insurance    4.96    0.75    0.00    0.22    2.47    4.53    1.50      United Dev. Company    4.95    0.75    0.00    0.22    2.47    1.36	Doha Insurance	6.15	0.82	9.14	0.15	2.38	1.95	الدوحة
الأساركمية العلامة ال	General Insurance	0.00	0.29	23.59	0.11	5.86	1.69	العامة
الأسلامية العلاقة الع	Alkhaleej Takaful	3.33	1.04	13.36	0.16	2.07	2.25	الخليج التكافلي
التأمين التأمين 4.96 المتحدة للتأمين 4.96 المتحدة للتأمين 4.05 المتحدة للتأمين 4.05 المتحدة للتنمية 4.05 المتحدة للتنمية 4.05 المتحدة للتنمية 5.66 المتحدة التنمية 5.66 المتحدة المتحددة المتحدة المتحددة المتح	Islamic Insurance	4.60	2.96	12.04	0.57	2.83	8.70	
التأمين التأمين 4.96 المتحدة للتأمين 4.96 المتحدة للتأمين 4.05 المتحدة للتأمين 4.05 المتحدة للتنمية 4.05 المتحدة للتنمية 4.05 المتحدة للتنمية 5.66 المتحدة التنمية 5.66 المتحدة المتحددة المتحدة المتحددة المتح	QLM	4.86	3.07	19.58	0.30	1.77	4.53	كيو إل إم
United Dev. Company  4.05  0.44  13.55  0.09  3.11  1.36  المتحدة للتنمية    Barwa  5.66  0.58  10.74  0.29  5.36  3.09  9.00    بوق  0.00  0.87  198.04  0.00  1.22  1.11  1.11    Mazaya  0.00  0.87  0.00  -0.21  0.85  0.77  0.01    Real Estate  4.09  0.55  13.47  0.04  1.86  ———————————————————————————————————	Insurance	4.96	0.75	0.00	0.22	2.47		
Barwa  5.66  0.58  10.74  0.29  5.36  3.09  3.09    Ezdan Holding  0.00  0.87  198.04  0.00  1.22  1.11  1.11    Mazaya  0.00  0.87  0.00  -0.21  0.85  0.77  0.77    Neal Estate  4.09  0.55  13.47  0.04  1.86  0.00  0.00  0.00    Vodafone Qodar  3.66  1.48  15.03  0.08  1.09  1.64  0.04    Vodafone Qatar  3.35  1.42  11.25  0.19  3.47  0.10 <td< td=""><td></td><td></td><td></td><td></td><td></td><td></td><td>1.36</td><td></td></td<>							1.36	
Ezdan Holding  0.00  0.87  198.04  0.00  1.22  1.11  العقارات    Mazaya  0.00  0.87  0.00  -0.21  0.85  0.77  مزايا    Real Estate  4.09  0.55  13.47  0.04  1.86  0.01  6.63  9.26  Ocredoo    Vodafone Qoatar  3.66  1.48  15.03  0.08  1.09  1.64  9.26  Ocredoo    Vodafone Qatar  3.35  1.42  11.25  0.19  3.47  1.64  1.02  1.04    Telecoms  3.35  1.42  11.25  0.19  3.47  10.31  1.04  1.04    Gulf Navigation  2.91  0.73  12.73  0.64  12.96  10.31  1.04    Gulf warehousing Co  2.56  1.05  9.74  0.38  3.53  3.90  3.90    Vidic  3.15  1.93  14.22  0.24  1.58  3.81  3.81    Transportation  3.02  1.27  13.30  0.32  3.52  1.11	. ,		0.58		0.29	5.36		يروة
Mazaya  0.00  0.87  0.00  -0.21  0.85  0.77  مزايا    Real Estate  4.09  0.55  13.47  0.04  1.86  0.01  0.63  9.26  Ooredoo    Vodafone Qatar  3.66  1.48  15.03  0.08  1.09  1.64  0.04  1.05  0.08    Vodafone Qatar  3.35  1.42  11.25  0.19  3.47  0.04  1.03  1.03  1.03  1.273  0.64  12.96  10.31  1.03  1.04  1.04  0.04  0.04  1.05  1.05  0.04  0.03  3.53  3.90  0.04  0.04  1.05  3.81  0.04  0.04  1.58  3.81  0.04 <th< td=""><td>Ezdan Holding</td><td></td><td></td><td></td><td></td><td></td><td></td><td></td></th<>	Ezdan Holding							
Real Estate  4.09  0.55  13.47  0.04  1.86  1.86    Ooredoo  3.24  1.25  10.38  0.01  6.63  9.26  Ooredoo    Vodafone Qatar  3.66  1.48  15.03  0.08  1.09  1.64  1.64    Vodafone Qatar  3.35  1.42  11.25  0.19  3.47  1.03  1.03  1.09  1.03  1.03  1.09  1.03  1.03  1.09  1.03  1.03  1.09  1.03  1.03  1.09  1.03  1.09  1.03  1.03  1.09  1.03  1.09  1.03  1.03  1.09  1.03  1.03  1.09  1.03  1.03  1.09  1.03  1.03  1.03  1.09  1.03  1.03  1.09  1.03  1.03  1.03  1.09  1.03  1.	Mazava	0.00	0.87		-0.21	0.85	0.77	
Ooredoo  3.24  1.25  10.38  0.01  6.63  9.26  Ooredoo    Vodafone Qatar  3.66  1.48  15.03  0.08  1.09  1.64  9.26  Ooredoo    Vodafone Qatar  3.35  1.42  11.25  0.19  3.47  1.03  1.03  1.05  0.19  3.47  10.31 <th< td=""><td></td><td>4.09</td><td></td><td></td><td>0.04</td><td></td><td></td><td>العقارات</td></th<>		4.09			0.04			العقارات
Vodafone Qatar  3.66  1.48  15.03  0.08  1.09  1.64  1.64    Telecoms  3.35  1.42  11.25  0.19  3.47  1.03  1.03    Qatar Navigation  2.91  0.73  12.73  0.64  12.96  10.31  10.31    Gulf warehousing Co  2.56  1.05  9.74  0.38  3.53  3.90  3.01    Nakilat  3.15  1.93  14.22  0.24  1.58  3.81  3.81    Transportation  3.02  1.27  13.30  0.32  3.52  3.52							9.26	
Telecoms  3.35  1.42  11.25  0.19  3.47  1.42  11.25  0.19  3.47    Qatar Navigation  2.91  0.73  12.73  0.64  12.96  10.31  10.31    Gulf warehousing Co  2.56  1.05  9.74  0.38  3.53  3.90  3.90    Nakilat  3.15  1.93  14.22  0.24  1.58  3.81  3.81    Transportation  3.02  1.27  13.30  0.32  3.52								
Qatar Navigation  2.91  0.73  12.73  0.64  12.96  10.31    Gulf warehousing Co  2.56  1.05  9.74  0.38  3.53  3.90    Nakilat  3.15  1.93  14.22  0.24  1.58  3.81    Transportation  3.02  1.27  13.30  0.32  3.52								
Gulf warehousing Co  2.56  1.05  9.74  0.38  3.53  3.90  مخازن    Nakilat  3.15  1.93  14.22  0.24  1.58  3.81  نافلات    Transportation  3.02  1.27  13.30  0.32  3.52							10.31	
Nakilat  3.15  1.93  14.22  0.24  1.58  3.81    Transportation  3.02  1.27  13.30  0.32  3.52	•							
Transportation 3.02 1.27 13.30 0.32 3.52	Ü							
							3.31	
								, J

Source: Refinitiv Eikon; Note: The above-mentioned indicators were calculated according to the latest reliable financial data.

## **DISCLAIMER**

It is understood that any opinions expressed by Commercial Bank Financial Services or its affiliates as to the commentary, market information, and future direction of prices of specific securities reflects the views of the individual analyst who issued them, and not necessarily represent the views of Commercial Bank Financial Services or its affiliates in any way. In no event shall CBFS or its affiliates have any liability for any direct or indirect losses incurred in connection with any decision made, action or inaction taken by any party in reliance upon the information provided in this materials or for any delays, inaccuracies, errors in, or omissions of the said information.



Contact: Commercial Bank Financial Services Dealing Room +974 - 44495050 www.cbfin.ga